



# Booking Parents Evening appointments in the Parent Portal



## **Important Information**

- This document describes how to view and book Parents Evening appointments in the Parent Portal. The Parent Evenings page in the Parent Portal allows parents to view available timeslots with their children's teachers, make bookings and send notes to Staff. Parents can also export a Parents Evening summary to PDF or excel.
- Parents must have an active Parent Portal account to be able to access the Parents Evening page. If you do not please contact your school.
- Please ensure you are running the latest version of the software for the most up to date functionality.
- If you are unsure of any part of this process please raise a case in the Support Centre.


# **Table of Contents**

Booking Parents Evening in the Parent Portal	3
DUUKIIIR PAI EIILS EVEIIIIR III LIIE PAI EIIL PUI LAI	

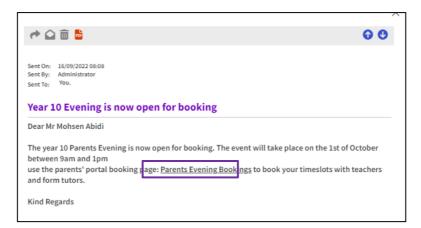


### Booking Parents Evening in the Parent Portal

There are 2 ways of accessing the Parents Evening bookings screen in the Parent Portal. When
you log into the Parent Portal, in the My Notices section you will have a notice about the
Parents Evening.



2. **Click** on the **notice** to see a link to the **Parents Evening Bookings** page.

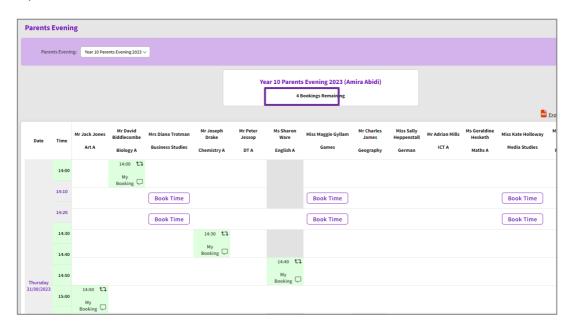


3. Alternatively, next to each child who has a **Parents Evening** there will be a **Book Parents Evening** button. N.B if the school has made the Parents Evening **Read Only** the button will say **View Parents Evening**. Click to go to the **Parents Evening** screen.

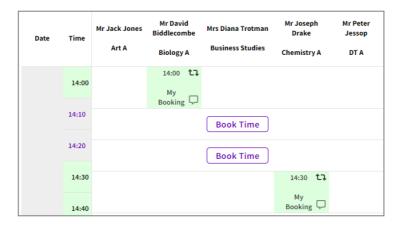




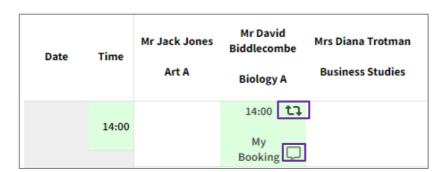
4. A grid will display the timeslots and teachers for that **Parents Evening.** Any timeslots that are unavailable for booking will be **grey.** If the **teacher** has booked the appointment for you it will show as a **green** booking. The top of the page shows how many bookings are needed for completion.



5. Click on the **Book Time** button to instantly book the timeslot with that teacher. A **notice** will be sent to the **teacher** with the new booking.

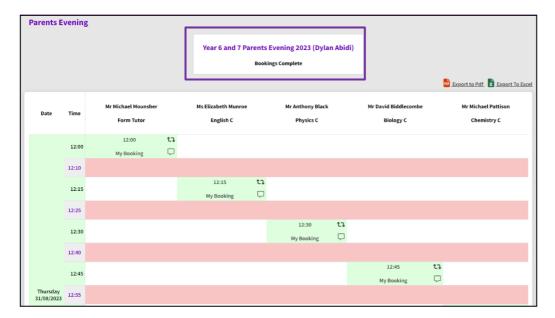


6. You can add a **note** for the teacher by clicking on the **Speech bubble icon.** A window will open where a note can be entered. **Undo** the booking by clicking on the **arrows.** This will release the time slot for someone else to book.






7. Once you have completed your **bookings** a confirmation window will appear at the top of the screen and you will receive a **notice** to say that your booking is complete.





8. You can **export** a **Parents Evening** summary in **PDF** or **Excel** to print out.



PDF

Pupil Name: Parents Evenii Parents Evenii	Amira Abid ng: Year 10 Para ng Date: 31/08/2023	-	eting Dura	tion: 1
Booked Time	Subject	Staff Name	Notes	
14:00 - 14:10	Biology	Mr David Biddlecombe		
14:10 - 14:20	Business Studies	Mrs Diana Trotman		
14:20 - 14:30	Games	Miss Maggie Gyllam	Test 2345	
14:30 - 14:40	Chemistry	Mr Joseph Drake		
14:40 - 14:50	English	Ms Sharon Ware		
14:50 - 15:00	Art & Design	Mr Jack Jones		



### Excel

4	А	В	С	D
1	Pupil Name:	Amira Abidi		
2	Parents Evening:	Year 10 Parents Evening 2023	Meeting Duration:	10 min(s)
3	Parents Evening Date:	31/08/2023		
4	Booked Time	Subject	Staff Name	Notes
5	14:00 - 14:10	Biology	Mr David Biddlecombe	
6	14:10 - 14:20	Business Studies	Mrs Diana Trotman	
7	14:20 - 14:30	Games	Miss Maggie Gyllam	Test 2345
8	14:30 - 14:40	Chemistry	Mr Joseph Drake	
9	14:40 - 14:50	English	Ms Sharon Ware	
10	14:50 - 15:00	Art & Design	Mr Jack Jones	